# Accessories for skirting boards

	-	pp.
1 PLASTIC PIN AND SUPPORTS	8	196
PIN	<u></u>	196
SUPPORTS		196

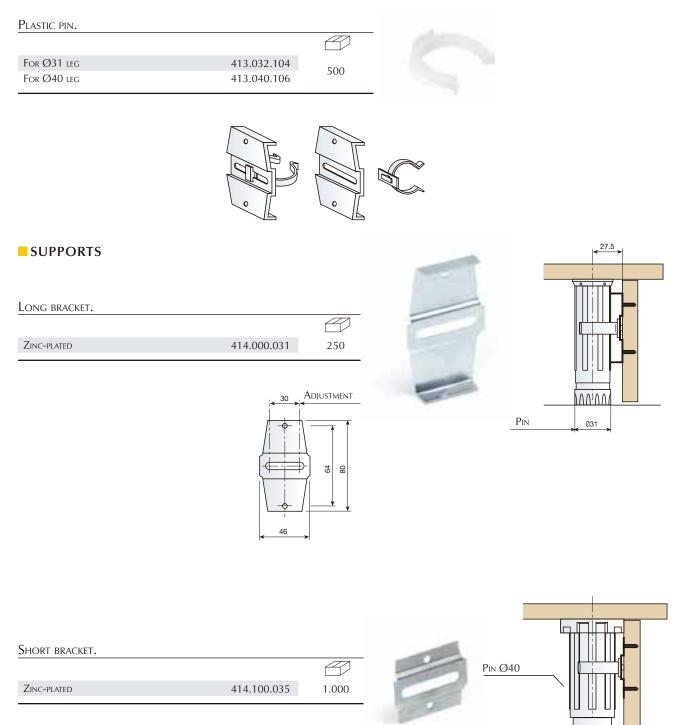
2 STEEL PIN AND SUPPORTS	1	97
PINS SUPPORTS		

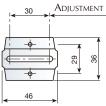
3 "FLEXY" SKIRTING BOARD HOLDER	[	198
SKIRTING BOARD HOLDER	· · · · · ·	. 198

4 JOINT AND TERMINAL FOR SKIRTING BOARD	199
JOINT	
ERMINAL	

## **1** PLASTIC PIN AND SUPPORTS

#### PIN







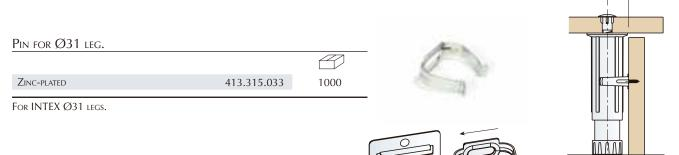
hnn

27.5 055

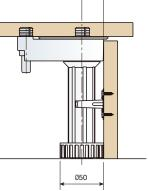
17

# **2** STEEL PIN AND SUPPORTS

#### PINS

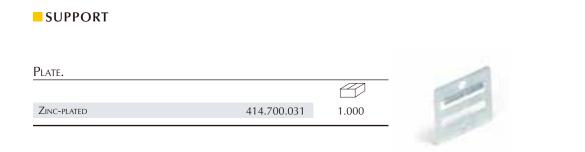


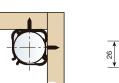
Pin for Ø50 leg.			Arr	
		Ø	0	Litt.
ZINC-PLATED	413.325.032	1000		Û,
For mamut-5 Ø50 legs.				



Ø31

25

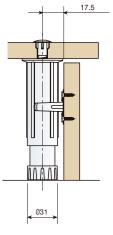




40

ŝ

C





# 3 "FLEXY" SKIRTING BOARD HOLDER

This quick mounting holder acts pushing the skirting board downwards. A height tolerance of  $16 \ \text{mm}$  is allowed.

### SKIRTING BOARD HOLDER

"Flexy-1" skirting board ho Width	ILDER FOR 16 MM. 15			$\int$
WHITE RAL 9001	414.516.804	500		
It can be placed by manual pressure	:.		1 ml	
	4 MM. ~ 6 KG. PRESSURE 20 MM. ~ 3 KG. PRESSURE			<u> </u>
"Flexy-4" knock-in mountin Width Zinc-plated To be nailed with hammer.	IG SKIRTING BOARD HOLDER. 15 414.615.036	500	6.	$\Box$
	4 mm. ~ 6 KG. pressure 20 mm. ~ 3 KG. pressure			
Skirting board holder for 1 Width	<u>2 ÷ 19 мм. "Flexy-5".</u> 20 415.500.805	500		
White RAL 9001		500	150	
It can be placed by manual pressuri	4 MM. ~ 8 KG. PRESSURE 20 MM. ~ 4 KG. PRESSURE		1	12 - 15



## 4 JOINT AND TERMINAL FOR SKIRTING BOARDS

Joint for the lower part of the skirting board. It has a flexible tab to keep out water and dust. Front and side skirting board terminal.

#### JOINT

Skirting board joint.

Width		16 мм	19 мм	$\square$
WHITE	Ral 9003	415.200.004	-	
Brown	Ral 8014	415.200.015	-	10
Оак	Ral 1002	415.200.192	-	
TRANSPAR	ent	415.200.693	415.219.696	

EACH BOX CONTAINS 100 STRIPS OF 3.60 METRES.



#### TERMINAL

Skirting	BOARD TERMIN	AL.	
WIDTH		16 мм	
WHITE	Ral 9003	415.300.001	
Brown	Ral 8014	415.300.012	100
Оак	Ral 1002	415.300.196	

EACH BOX CONTAINS 100 STRIPS OF 2 METRES.

